

# Photometric Report (Type C)

Filename: L105-40-3000K-T5M.ies [TEST] 05887 [TESTLAB] A.L.P.-LEXALITE [ISSUEDATE] 3/14/2017 [MANUFAC] MATECH [LUMINAIRE] 424 V WITH MATECH D4 LED LIGHT ENGINE WITH SILICONE LENS

Maximum Candela = 2537.92496815324 at 202.5 H 72.5 V

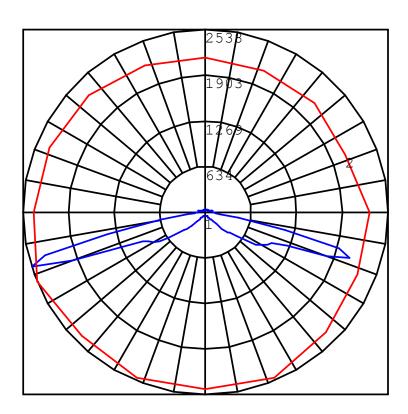
### Classification:


Road Classification: Type VS, Short, Semi-Cutoff (deprecated) Upward Wast Light Ratio: 0.08 Luminaire Efficacy Rating (LER): 117 Indoor Classification: Direct BUG Rating : B3-U3-G2

#### Polar Candela Curves:

Vertical Plane Through: 1) 202.5 - 22.5 Horizontal

Horizontal Cone Through: 2) 72.5 Vertical





## Photometric Report (Type C)

Filename: L105-40-3000K-T5M.ies [TEST] 05887 [TESTLAB] A.L.P.-LEXALITE [ISSUEDATE] 3/14/2017 [MANUFAC] MATECH [LUMINAIRE] 424 V WITH MATECH D4 LED LIGHT ENGINE WITH SILICONE LENS

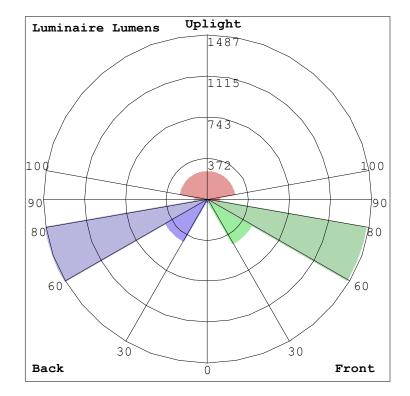
Maximum Candela = 2537.92496815324 at 202.5 H 72.5 V

### Classification:

Road Classification: Type VS, Short, Semi-Cutoff (deprecated) Upward Waste Light Ratio: 0.08 Luminaire Efficacy Rating (LER): 117 Indoor Classification: Direct BUG Rating : B3-U3-G2

#### LCS Summary:

LCS Zone	Lumens	<pre>%Lamp 0.6 10.3 32.6 2.4 0.6 9.7 33.2 2.5 2.2 5.4</pre>	%Lum
FL (0-30)	28.0		0.6
FM (30-60)	460.8		10.3
FH (60-80)	1458.5		32.8
FVH (80-90)	106.3		2.4
BL (0-30)	26.3		0.6
BM (30-60)	433.7		9.7
BH (60-80)	1486.6		33.4
BVH (80-90)	111.0		2.5
UL (90-100)	97.9		2.2
UH (100-180)	243.4		5.5
,			



AGi32/Photometric Report Generator - Copyright 1999-2017 by Lighting Analysts, Inc. Calculations based on published IES Methods and recommendations, values rounded for display purposes. Results derived from content of manufacturers photometric file.