

# Photometric Report (Type C)

Filename: L105-40-4000K-T5M.ies [TEST] 05887 [TESTLAB] A.L.P.-LEXALITE [ISSUEDATE] 3/14/2017 [MANUFAC] MATECH [LUMINAIRE] 424 V WITH MATECH D4 LED LIGHT ENGINE WITH SILICONE LENS

Maximum Candela = 2698.21502760053 at 202.5 H 72.5 V

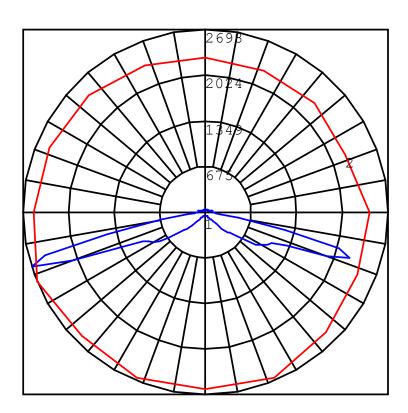
### Classification:


Road Classification: Type VS, Short, Semi-Cutoff (deprecated) Upward Wast Light Ratio: 0.08 Luminaire Efficacy Rating (LER): 124 Indoor Classification: Direct BUG Rating : B3-U3-G2

#### Polar Candela Curves:

Vertical Plane Through: 1) 202.5 - 22.5 Horizontal

Horizontal Cone Through: 2) 72.5 Vertical





# Photometric Report (Type C)

Filename: L105-40-4000K-T5M.ies [TEST] 05887 [TESTLAB] A.L.P.-LEXALITE [ISSUEDATE] 3/14/2017 [MANUFAC] MATECH [LUMINAIRE] 424 V WITH MATECH D4 LED LIGHT ENGINE WITH SILICONE LENS

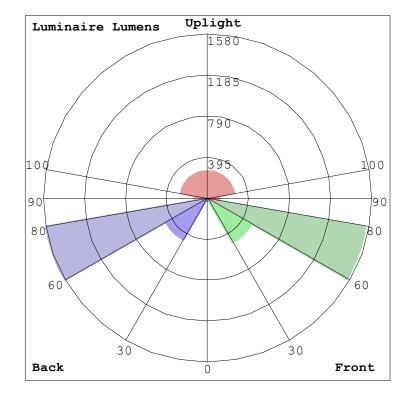
Maximum Candela = 2698.21502760053 at 202.5 H 72.5 V

### Classification:

Road Classification: Type VS, Short, Semi-Cutoff (deprecated) Upward Waste Light Ratio: 0.08 Luminaire Efficacy Rating (LER): 124 Indoor Classification: Direct BUG Rating : B3-U3-G2

#### LCS Summary:

LCS Zone FL (0-30) FM (30-60) FH (60-80) FVH (80-90) BL (0-30) BM (30-60) BH (60-80) BVH (80-90)	Lumens 29.8 489.9 1550.6 113.0 28.0 461.1 1580.4 118.0	%Lamp 0.6 10.3 32.6 2.4 0.6 9.7 33.2 2.5	%Lum 0.6 10.3 32.8 2.4 0.6 9.7 33.4 2.5
UL (90-100) UH (100-180) Total BUG Rating	104.1 258.8 4733.7 B3-U3-G2	2.2 5.4 99.5	2.2 5.5 100.0



AGi32/Photometric Report Generator - Copyright 1999-2017 by Lighting Analysts, Inc. Calculations based on published IES Methods and recommendations, values rounded for display purposes. Results derived from content of manufacturers photometric file.